

# **Valencia OSLO Luxury Leather Theater Seating Sofa Instruction Manual**

<u>Home</u> » <u>Valencia</u> » Valencia OSLO Luxury Leather Theater Seating Sofa Instruction Manual

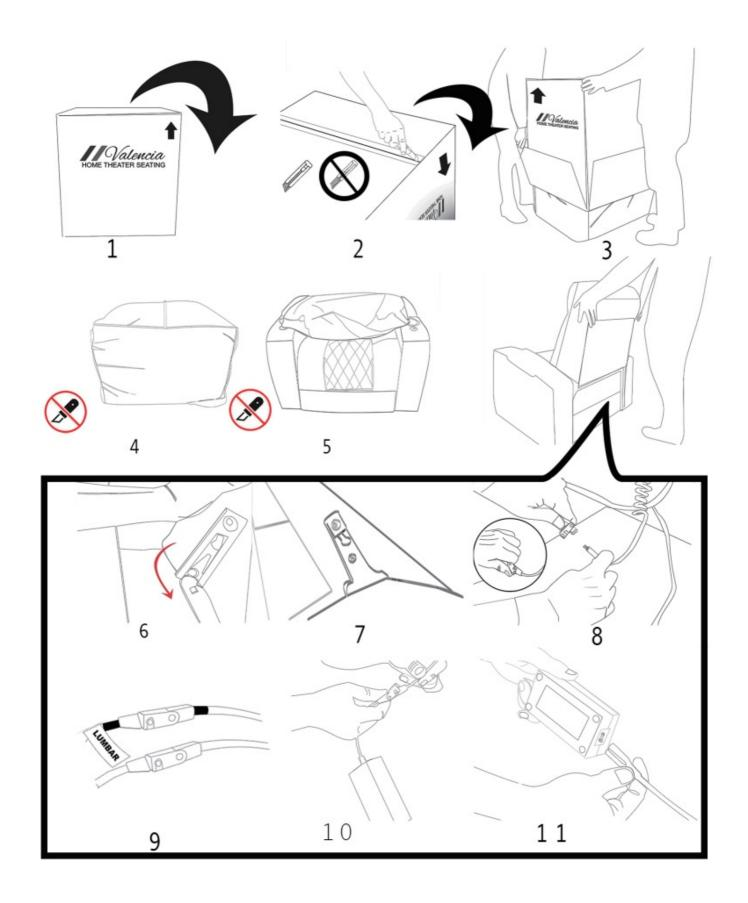
Valencia OSLO Luxury Leather Theater Seating Sofa

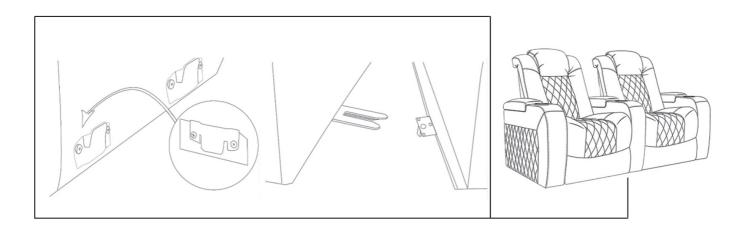


#### Contents [ hide

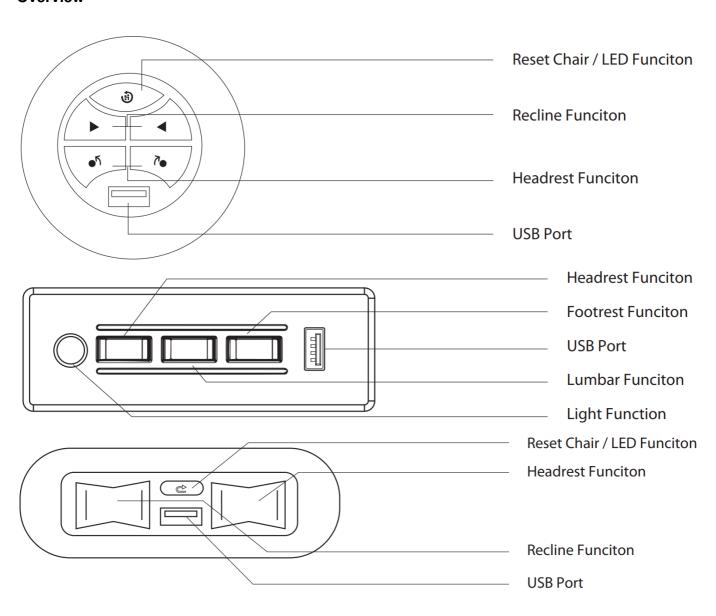
- 1 Package Content
- 2 Overview
- **3 Dimensions**
- 4 Oslo
- **5 Popular Configurations**
- 6 Documents /
- Resources
- **7 Related Posts**

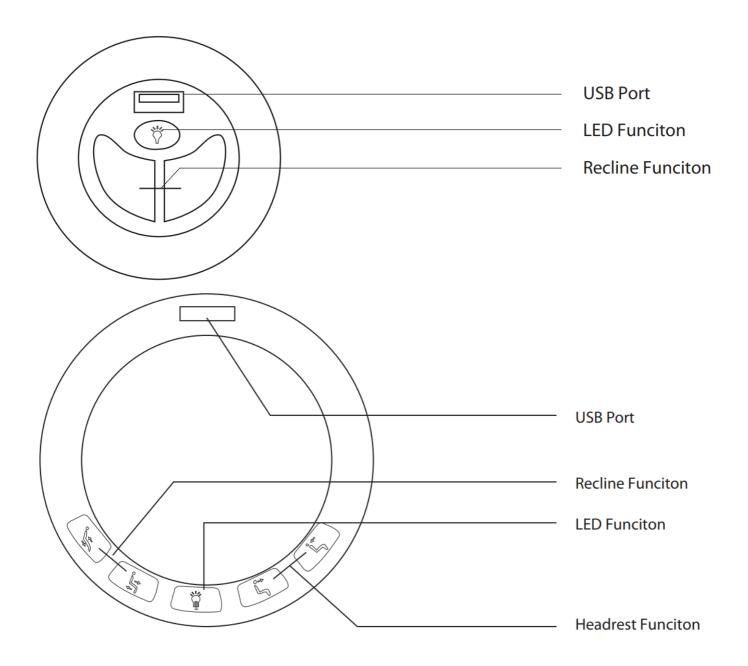
## **Package Content**





#### Overview





#### **Attention**

- 1. To avoid damage to flooring while moving the sofa, place felt or soft fabric beneath each foot.
- 2. Avoid jumping directly on the seat cushions as it can damage the foam reducing comfort and performance.
- 3. Refrain from using any cutting tools or things with sharp edges near the surface of the sofa as to avoid scratching or puncturing the fabric.
- To avoid color fading, keep the sofa from direct, sustained sunlight.
  For sofas in a sunny room, rotate the position to prevent uneven fading over time due to sunlight.
- 5. Be aware that excessive humidity and moisture can reduce the longevity of the fabric of the sofas. Humidity causes the textile to expand and contract and damages the elasticity overtime, can damage the color and result in mildew.
- 6. Use a clean, soft cloth to wipe any stains. Vacuum the gap between the back, armrest and seat. DO NOT use wet cloths, hard objects, acid, alkali, or any other chemicals on the upholstery. Using these items will damage the surface quality and lifespan.
- 7. New leather upholstery will soften after use. Do not be alarmed by faint sounds made when using the new sofa, it is normal. To help soften new leather, oil specific to upholstery can be used. However, it is recommended to let the leather soften over time and use rather than over oil the sofa.

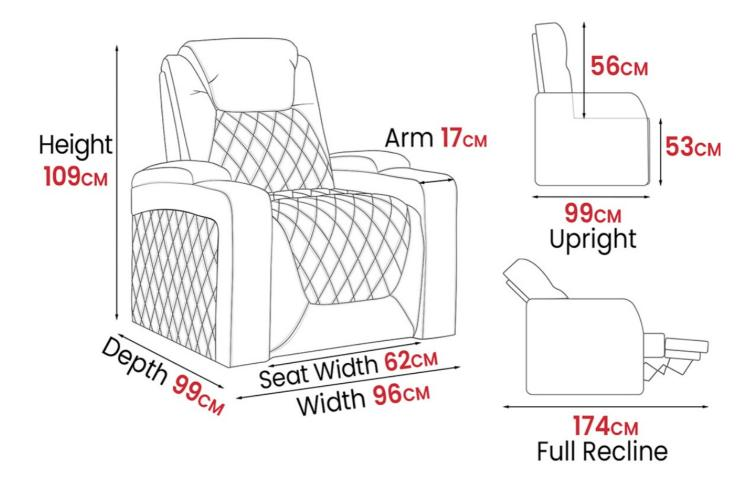
8. If you have any questions, please feel free to contact our support team. We appreciate your purchase. Your feedback is important to us! Thank you for choosing our sofa!

#### For Assembly Video



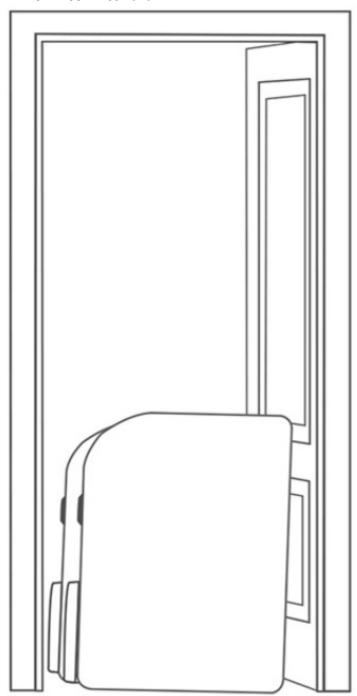
#### **Dimensions**

Wall Distance required for full recline: 13cM



### Oslo

Minimum Door Width 64cM



**Popular Configurations** 



Width 175cm



Loveseat Width 157cm



Row of 3 Width 253cm



Row of 4 Center Loveseat Width 315cm

# Premium Italian Top Grain Leather

Nappa 11000 Leather

### **Motorized Headrest** Comfort your neck

## **Motorized Lumbar** Support

Perfect back support

# **Hidden Storage**

**Best place for the remotes** 

# Sleek LED Cupholder

Find your drink in the dark

## Built-in Accessory holder

Removable optional accessories

## **USB** Charger

Conveniently charge your devices

# **Ambient Base** Lighting

Find your seat in the dark





Premium Italian Top Grain Leather

Nappa 11000 Leather

Motorized Headrest Comfort your neck

**Motorized Lumbar** Support

Perfect back support

**Hidden Storage** Best place for the remotes

**Sleek LED Cupholder** Find your drink in the dark

**Built-in Accessory** 

Removable optional accessories

**USB** Charger

Conveniently charge your devices

Ambient Base Lighting Find your seat in the dark



www.valenciatheaterseating.com

#### **Documents / Resources**



Valencia OSLO Luxury Leather Theater Seating Sofa [pdf] Instruction Manual OSLO, Luxury Leather Theater Seating Sofa, OSLO Luxury Leather Theater Seating Sofa, The ater Seating Sofa, Sofa

Manuals+, home privacy